

Corporate Overview



Forward Looking Statements, Cautionary Note & QP Statement



Forward Looking Statements

This presentation may contain "forward looking information" or "forward looking statements" that reflect the Company's current expectations and projections about its future results. These forward-looking statements may include statements regarding the future price of copper, gold and other metals, the estimation of mineral reserves and resources, realization of mineral reserve estimates, the timing and amount of estimated future production, the Company's growth strategy and expectations regarding the guidance for 2024 and future outlook, including revenue and GEO estimates, refinancing outstanding debt and the timing thereof, the acquisition of additional royalty interests and partnerships, the purchase of securities pursuant to the Company's NCIB or other statements that are not statements of fact. Any statements that express or involve discussions with respect to predictions, expectations, beliefs, plans, projections, objectives, assumptions or future events or performance (often, but not always, identified by words or phrases such as "expects," "anticipates," "believes," "potential," "possible" or variations thereof or stating that certain actions, events, conditions or results "may", "could", "would", "should", "might" or "will" be taken, occur or be achieved, or the negative of any of these terms and similar expressions) are not statements of historical fact and may be forward-looking statements. Forward-looking statements are based on a number of material assumptions, including those listed below, which could prove to be significantly incorrect, including disruption to production at any of the mineral properties in which the Company has a royalty, or other interest; estimated capital costs, operating costs, production and economic returns; estimated metal pricing (including the estimates from the CIBC Global Mining Group's Consensus Commodity Price Forecasts published on January 2, 2024), metalluray, mineability, marketability and operating and capital costs, together with other assumptions underlying the Company's resource and reserve estimates; the expected ability of any of the properties in which the Company holds a royalty, or other interest to develop adequate infrastructure at a reasonable cost; assumptions that all necessary permits and governmental approvals will remain in effect or be obtained as required to operate, develop or explore the various properties in which the Company holds an interest; and the activities on any on the properties in which the Company holds a royalty, or other interest will not be adversely disrupted or impeded by development, operating or regulatory risks or any other government actions. Certain important factors that could cause actual results, performances or achievements to differ materially from those in the forward-looking statements include, amongst others, failure to maintain or receive necessary approvals, changes in business plans and strategies, market conditions, share price, best use of available cash, copper, gold and other commodity price volatility, discrepancies between actual and estimated production, mineral reserves and resources and metallurgical recoveries, mining operational and development risks relating to the parties which produce the gold or other commodity the Company will purchase, regulatory restrictions. activities by governmental authorities (including changes in taxation), currency fluctuations, the global economic climate, dilution, share price volatility and competition. Forward-looking statements are subject to known and unknown risks, uncertainties and other important factors that may cause the actual results, level of activity, performance or achievements of the Company to be materially different from those expressed or implied by such forward-looking statements, including but not limited to: the impact of general business and economic conditions, the absence of control over mining operations from which the Company will receive royalties from, and risks related to those mining operations, including risks related to international operations, government and environmental regulation, actual results of current exploration activities, conclusions of economic evaluations and changes in project parameters as plans continue to be refined, risks in the marketability of minerals, fluctuations in the price of gold and other commodities, fluctuation in foreign exchange rates and interest rates, stock market volatility, as well as those factors discussed in the Company's MD&A for the three months ended March 31, 2024. and the most recently filed Annual Information Form ("AIF") for the year ended December 31, 2023, actual events may differ materially from current expectations. More information about the Company, including the MD&A, the AIF and financial statements of the Company, is available on SEDAR+ at www.sedarplus.ca and on the SEC's EDGAR website at www.sec.gov. Although the Company has attempted to identify important factors that could cause actual results to differ materially from those contained in forward-looking statements, there may be other factors that cause results not to be as anticipated, estimated or intended. There can be no assurance that such statements will prove to be accurate, as actual results and future events could differ materially from those anticipated in such statements. Accordingly, readers should not place undue reliance on forward-looking statements. The Company does not undertake to update any forward-looking statements that are contained or incorporated by reference, except in accordance with applicable securities laws.

Cautionary Note to US Investors Regarding Reserve and Resource Reporting Standards

Unless otherwise indicated, all resource estimates, and any reserve estimates, included or incorporated by reference in this presentation have been, and will be, prepared in accordance with Canadian National Instrument 43-101 Standards of Disclosure for Mineral Projects ("NI 43-101") and the Canadian Institute of Mining, Metallurgy and Petroleum Definition Standards for Mineral Resources and Mineral Reserves ("CIM Definition Standards"). NI 43-101 is a rule developed by the Canadian Securities Administrators which establishes standards for all public disclosure an issuer makes of scientific and technical information concerning mineral projects.

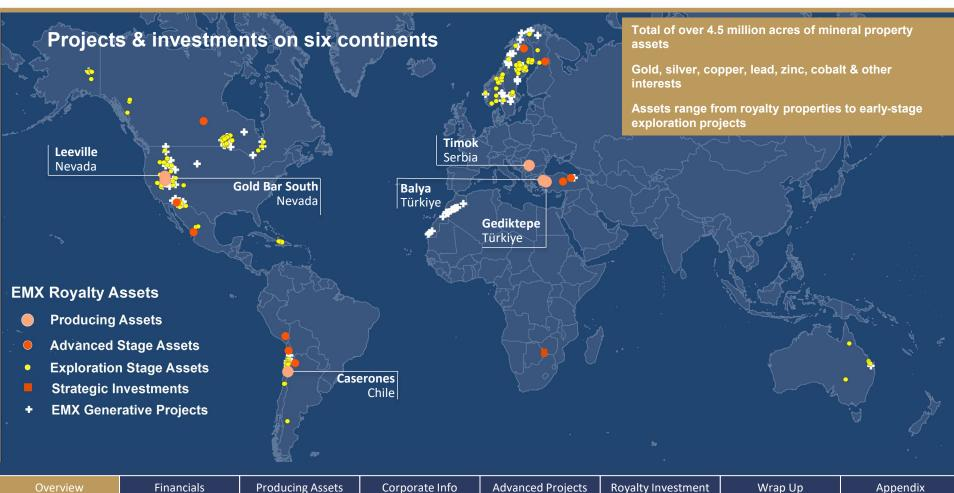
Canadian standards, including NI 43-101, differ significantly from the requirements of the SEC, and reserve and resource information contained or incorporated by reference into this presentation may not be comparable to similar information disclosed by U.S. companies. In particular, and without limiting the generality of the foregoing, the term "resource" does not equate to the term "reserves". Under SEC Industry Guide 7, mineralization may not be classified as a "reserve" under SEC Industry Guide 7 does not define, and the SEC's disclosure standards normally do not permit, the inclusion of information concerning "measured mineral resources", "indicated mineral resources" or other descriptions of the amount of mineralization in mineral deposits that do not constitute "reserves" by U.S. standards in documents filed with the SEC. U.S. investors should also understand that "inferred mineral resources" have a great amount of uncertainty as to their economic and legal feasibility. It rare cases. Investors are cautioned not to assume that all or any part of an "inferred mineral resource" will ever be upgraded to a higher category. Under Canadian rules, estimated "inferred mineral resources" or "contained ounces" or "contained pounds" in a resource is permitted disclosure under Canadian regulations; however, the SEC normally only permits issuers to report mineralization that does not constitute "reserves" by SEC standards as in-place tonnage and grade without reference to unit measures. The requirements of NI 43-101 may not qualify as "reserves" under SEC standards. Accordingly, information concerning mineral deposits set forth herein may not be comparable to information made public by companies that report in accordance with United States standards.

Statement of Qualified Person

Mr. Michael Sheehan, CPG, a Qualified Person as defined by National Instrument 43-101 and Employee of the Company, has reviewed, verified, and approved disclosure of the technical information presented in this document.

Global Asset Portfolio



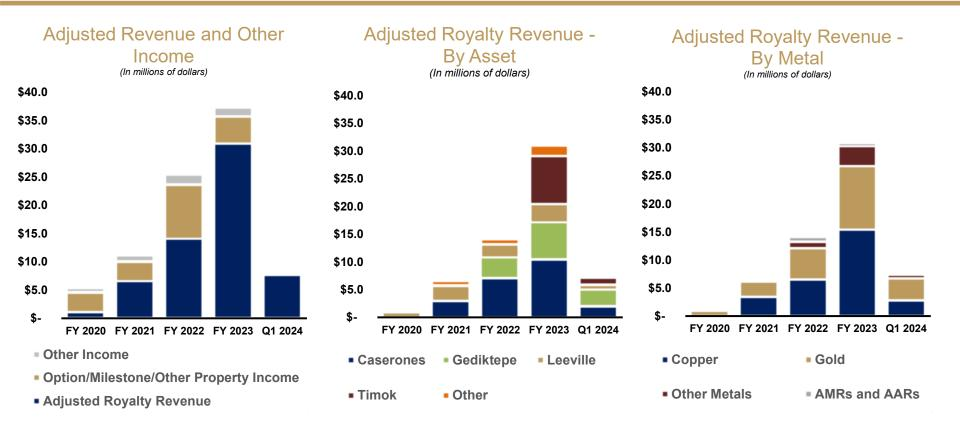


Revenue Growth



Appendix

Wrap Up



¹ Adjusted revenue and other income and adjusted royalty revenue are non-IFRS financial measures with no standardized meaning under IFRS and might not be comparable to similar financial measures disclosed by other issuers. Refer to the "Non-IFRS financial measures" section of the Company's interim MD&A for the three months ended March 31, 2024 for more information on non-IFRS financial measures.

Guidance and Revenue



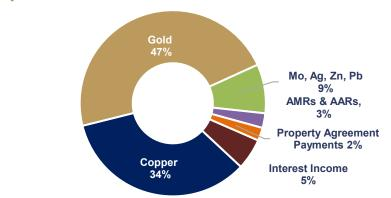
Suidance 2024	
Gold Equivalent Ounces	11,000 to 14,000
Adjusted Royalty Revenue	\$22,000,000 to \$27,500,000
Option and Other Property Payments	\$2,000,000 to \$3,000,000

Revenue from Producing Royalties

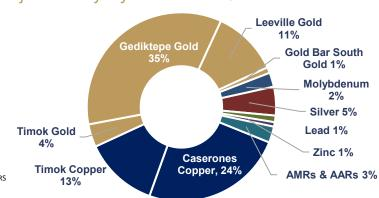
- Leeville royalty: >\$23.5M in gross revenue since acquisition plus \$18.5M from Barrick Gold settlement
- Caserones royalty: >\$23.1M in adjusted royalty revenue from 2021 to Q1 2024
- Gediktepe royalty: >\$13.4M in revenue from 2022 to Q1 2024
- Timok royalty: >\$9.9M in revenue from 2023 to Q1 2024 (includes past payments for 2021 and 2022 production)
- Balya royalty: >\$1.1M in revenue from 2023 to Q1 2024
- Gold Bar South royalty: >\$0.3M in revenue from 2023 to Q1 2024

Adjusted revenue and other income, adjusted royalty revenue and gold equivalent ounces sold are non-IFRS financial measures with no standardized meaning under IFRS and might not be comparable to similar financial measures disclosed by other. Refer to the "Non-IFRS financial measures" section of the Company's interim MD&A for the three months ended March 31, 2024

Adjusted Revenue and Other Income - Q1 2024



Adjusted Royalty Revenue - Q1 2024



Overview

Financials

Producing Assets

Corporate Info

Advanced Projects

Royalty Investment

Wrap Up

Flagship Producing – Long Life Copper Royalties



Caserones – 0.8306% NSR

- Operator: Lundin Mining
- Jurisdiction: Chile
- Long-life asset: Until 2040¹
- Q1 2024 revenue: US\$2.05M

- Resource: Copper-Molybdenum
- Near-term catalyst: Significant untapped exploration potential
- Royalty Area: 166km²
- Additional Information: Lundin Mining acquired 51% stake in Caserones in 2023 for \$950M





- Operator: Zijin Mining
- Jurisdiction: Serbia
- Q1 2024 revenue: US\$1.27M
- · Resource: Copper-Gold

Timok - 0.3625% NSR

- Near-term catalyst: Lower Zone Copper-Gold Porphyry could dramatically extend project life
- Royalty Area: 123km²
- Additional Information: Royalty portfolio in Timok Magmatic Complex from royalty generation & purchase

¹ Per Lundin Mining NI 43-101 released July 2023

Flagship Producing – Precious & Base Metals



Gediktepe – 10% NSR oxide and 2% NSR sulfide

- Operator: Lidya Madencilik (Private)
- Jurisdiction: Turkey
- Long-life asset: 2-year mine life¹ for oxide; 9-year mine life¹ for sulfide
- Q1 2024 revenue: US\$3.0M

- · Resource: Gold-Silver
- Near-term catalyst: Development decision for underlying sulfide deposit
- Royalty Area: 20km²
- Additional Information: 10% NSR on oxide gold-silver deposit and 2% NSR on underlying polymetallic VMS deposit





- Operator: Nevada Gold
- Jurisdiction: Nevada, USA
- Q1 2024 revenue: US\$0.9M
- Resource: Gold-Silver

Leeville – 1.0% GSR

- Near-term catalyst: Continued production from a world-class deposit
- Royalty Area: 8km²
- Additional Information: >US\$23.5M in royalty revenue since acquisition (not including Barrick settlement)

Balya - 4.0% NSR

- Operator: Esan (Private)
- Jurisdiction: Turkey
- Q1 2024 revenue: US\$0.2M
- Resource: Lead-Zinc-Silver

- Near-term catalyst: Continued expansion of project and ramp up of production in 2024
- Rovaltv Area: 16km²
- · Additional Information: Royalty asset from royalty generation



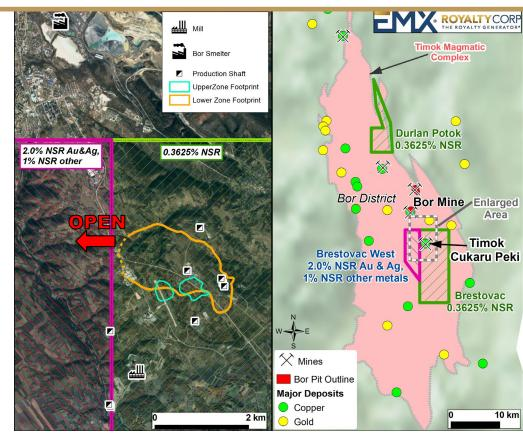
¹ Per 2019 Prefeasibility study with MI&I Resources and P&P Reserves

Cukaru Peki – Zijin Mining



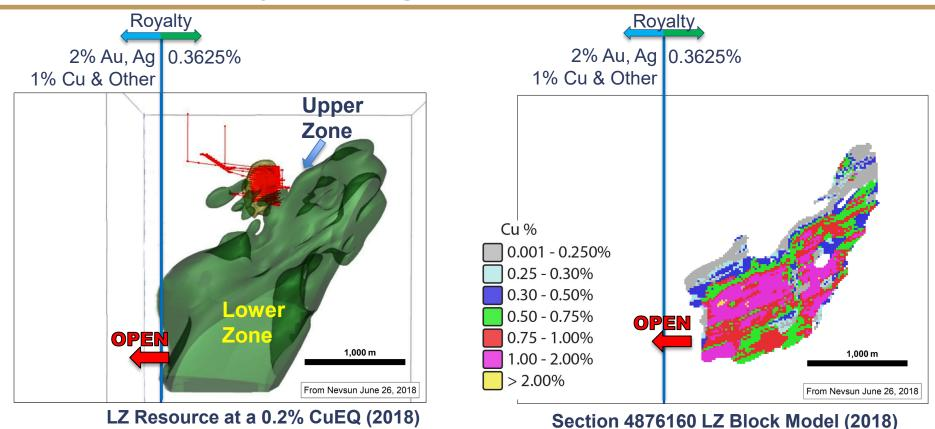
Serbia

- 0.3625% NSR royalty over the Timok Project and the Cukaru Peki discovery
- Total revenue: US\$9.9M
- Royalty area: 123 Km²
- Royalty portfolio in Timok Magmatic Complex from royalty generation & purchase
- Growth of Timok Lower zone trends towards Brestovac West 1%-2% NSR
- Sept 2023 Zijin announced an additional investment of \$3.8 billion in the lower zone of Timok



Cukaru Peki – Zijin Mining





Cukaru Peki – Zijin Mining



Since Zijin purchased Timok:

 Definition and development of two Upper Zone Epithermal Deposits

 Advancement of the Lower Zone Porphyry Cu-Au deposit

 Definition and development of two Upper Zone Epithermal Deposits

• \$1,267,000 in royalty revenue in Q1 2024

 \$8,632,000 in royalty revenue in 2023 related to 2021, 2022 and 2023 production:

- \$1,590,000 in royalty revenue from 2021 production
- \$3,200,000 in royalty revenue from 2022 production
- \$3,842,000 in royalty revenue from 2023 production

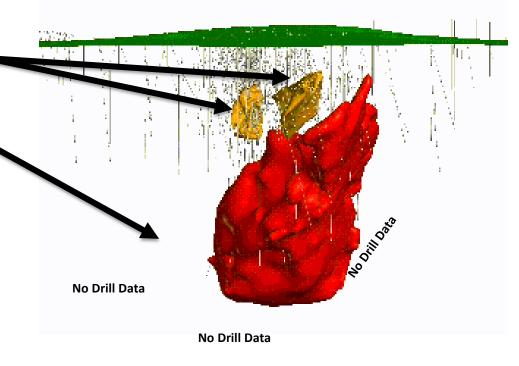


Image & production statistics from Zijin website Feb 2, 2024

Caserones – Lundin Mining



- Effective 0.8306% Net Smelter Return ("NSR") Royalty
- FY 2023 production of 139,520 t Cu (in concentrate + cathode) and 4,417 t Mo (in concentrate)
- Long-lived asset; Lundin states an increased Life of Mine ("LOM") to 2042^{CL2}
- >\$23.1M in cumulative adjusted royalty revenue (2021 to Q1 2024)

Caserones Mineral Reserve Statement, effective December 31, 2023						
Grade Contained Metal						
	Ktonnes	CuT%	Mo%	CuT Kt Mo Kt		
Proven	352,876	0.35	0.010	1,223	37	
Probable	533,485	0.28	0.010	1,494	57	
Total P+P	886,361	0.31	0.010	2,717	94	

Caserones Mineral Resource Statement, effective December 31, 2023						
Grade Contained Metal						
	Ktonnes	CuT%	Mo%	CuT Kt	Mo Kt	
Measured	390,547	0.34	0.010	1,343	41	
Indicated	1,111,318	0.3	0.01	2,936	113	
Meas+Ind	1,501,865	0.28	0.01	4,279	154	
Inferred	186,215	0.22	0.010	412	16	

^{* 2023} Caserones Mineral Resource estimates are reported within conceptual pit shell using a cut-off grade of 0.13% copper

From NI 43-101 Technical Report on the Caserones Mining Operation July 13, 2023 and Lundin Mining news release dated February 8, 2024. The Caserones Mineral Resources and Reserves given above are presented on a 100% basis, and were prepared under the supervision of, and verified by, Cole Mooney, P.Geo., Director, Resource Geology, and Arkadius Tarigan, P.Eng., former Director, Reserves and Mine Planning. Both Mooney and Tarigan are Qualified Persons as defined under NI 43-101.^{CL1} Full notes in appendix



Overview

Financials

Producing Asset:

Corporate Info

Advanced Projects

Royalty Investment

Wrap Up

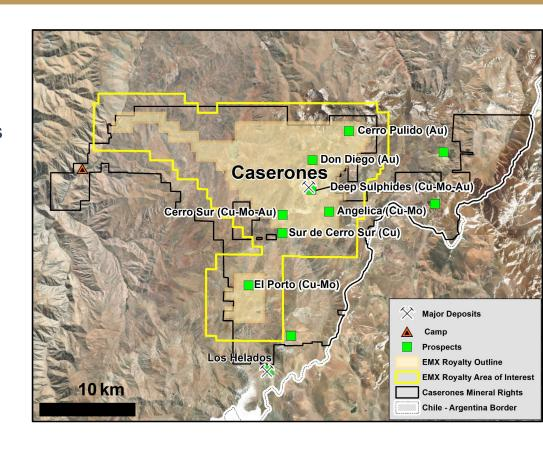
^{* 2023} Mineral Reserves for the Caserones open pit are estimated using open pit discard NSR cut-off values of \$11.70 /t for ore processed at concentrating and \$3.65 /t for ore delivered to the heap leach and \$X/EW processing

Caserones – Exploration Upside



Copper-Molybdenum Mine in Chile

- Large royalty footprint in a highly prospective porphyry copper district
- Lundin states \$14.7M and 12,900 meters of drilling slated for exploration in 2024 – the largest exploration program since 2013
- Significant upside potential:
 - Deeper in-pit drilling to define higher-grade breccia zones of Deep Sulphides target
 - Drill testing sulfide potential below Angelica oxide resource
 - Numerous satellite target areas



Investors, Operators and Partners



<u>Investors</u>



<u>Operators</u>



Partners



Asset Management

Sophisticated Ownership Base



Top Shareholders

ROYALTY CORP THE SOCIALTY CENERATOR Management, Directors, & Employees	12.0%
Paul H. Stephens	6.3%
Franco 🖈 Nevada	6.1%
EXTRACT CAPITAL	4.9%
Euro Pacific Asset Management	4.5%
Newmont	4.2%
Stephens Investment Management Group	2.7%
Sprott	2.7%
U.S. Global Investors	1.0%

The above amounts are fully diluted and estimated to the best of our knowledge.

NYSE American: EMX, TSX.V: EM	MX, and Frankfurt: 6E9
Shares Outstanding	112,264,040
Options	7,832,000
Warrants	3,812,121
Restricted Share Units	1,512,000
Fully Diluted	125,420,161

Shares as of March 31, 2024

Summary of Selected Financial Information (March 31, 2024)			
Cash	USD \$18,805,000		
Debt	USD \$34,660,000		
Working Capital Deficit	USD \$6,222,000		

Experienced Leadership, Board and Advisors





David M Cole, President, CEO and Director

- Co-founder of EMX Royalty Corporation
- Newmont Mining
- MA Geology



Michael Winn, Chairman and Director

- Co-founder of EMX Royalty Corporation
- President Seabord Capital, Terrasearch
- BA Geology





Dr. David Johnson, Chief Geologist

- Co-founder of Bronco Creek Exploration, Inc.
- PhD Geology



Dr. Eric Jensen, General Manager of Exploration & International Operations

- Co-founder of Bronco Creek Exploration, Inc.
- · PhD Geology
- Leadership team has decades of experience and exploration success
- Global network of expert consultants in local geology, metallurgy, permitting, etc.

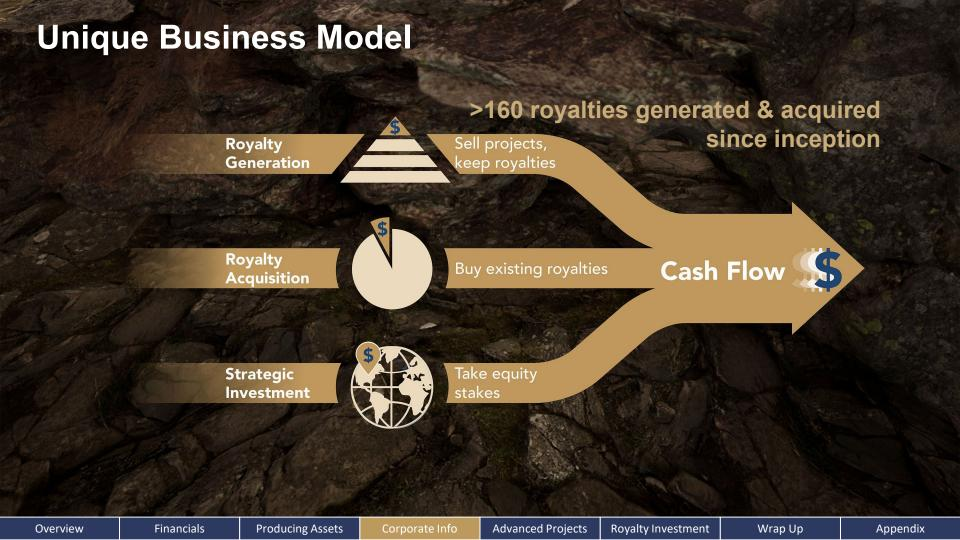
Other Senior Management			
Douglas Reed	Chief Financial Officer		
Rocio Echegaray	Corporate Secretary		
Malik Duncan	General Counsel		
Thomas Mair	General Manager, Corp. Development		

Directors	
Geoff Smith	Director
Sunny Lowe, CA	Director
Henrick Lundin	Director
Dawson Brisco	Director
Chris Wright	Director
Larry Okada	Director

Royalty Generation Cycle







Early-Stage Portfolio Advancements

Producing Assets

Overview

Financials



Appendix



Corporate Info

Royalty Investment

Wrap Up

Advanced Royalty Projects



Diablillos – 1.0% NSR

Operator: Abrasilver

Jurisdiction: Argentina

Long-life asset: 11-year mine life1

· Resource: Silver-Gold

Near-term catalyst: PEA completed in 2021 with PFS announced in Q1 2024

Royalty Area: 114km²





Operator: GR Silver Mining

Jurisdiction: Mexico

Resource: Silver-Lead-Zinc

San Marcial – 0.75% NSR

Near-term catalyst: 2023 43-101, deposit is open at depth and along strike

Royalty Area: 12km²

Additional Information: 2019 NI 43-101 resource reported

Challacollo – 2.0% NSR

Operator: Aftermath Silver

· Jurisdiction: Chile

Resource: Silver-Gold

- · Near-term catalyst: Resource development drilling
- Royalty Area: 202km²
- Additional Information: 2021 NI 43-101 resource report



Viscaria – 1.0% NSR



- Operator: Copperstone Resources
- Jurisdiction: Sweden
- · Resource: Copper-Iron-Gold
- Near-term catalyst: Environmental court decision expected in April 2024
- Royalty Area: 16km²
- Additional Information: 2019 NI 43-101 resource reported

¹ Per 2022 PEA stating "total mine life of approximately 16 years" based off MI&I, but without Reserves and Resources have "no demonstrated economic viability"

Advanced Royalty Projects



Berenguela – 1.0-1.25% NSR

Operator: Aftermath Silver

Jurisdiction: Peru

Resource: Silver-Gold

Near-term catalyst: Key objective of completing a PEA during 2024

Rovaltv Area: 70km²

 Additional Information: 2023 NI 43-101 resource report. Aftermath Silver made early second anniversary payment of US\$2.5M on Berenguela project to EMX



Yenipazar – 6.0% NPI



Operator: Virtus Madencilik

Jurisdiction: Turkey

 Resource: Gold-Silver-Copper-Lead-Zinc Near-term catalyst: Awaiting arrangement of development financing

Royalty Area: 93km²

 Additional Information: 2014 NI 43-101 resource report. NPI royalty that is set at 6% until US\$165 million in revenues are received, after which the NPI converts to a 10% interest

Parks-Salyer - 1.5% NSR

 Operator: Arizona Sonoran Copper Company

Jurisdiction: Arizona, USA

Resource: Copper

Near-term catalyst: PFS announced on Cactus Mine project which includes Parks Salver

Royalty Area: 1km²

Additional Information: Ongoing resource delineation



Franco Nevada – EMX Joint Venture









Summary:

Execution of a binding term sheet with Franco-Nevada Corporation for the joint acquisition of newly created precious metals and copper royalties sourced by EMX.

Details:

- Franco-Nevada will contribute 55% (up to US\$5.5 million) and EMX will contribute 45% (up to US\$4.5 million) towards new royalty acquisitions
- The initial term is for three years, or until the maximum contributions totaling US\$10 million from both companies have been met, and may be extended if mutually agreed by both companies
- Resulting royalties would be split 50/50
- EMX will be responsible for managing all Royalty transaction sourcing, asset analysis, due diligence review, contract negotiations and other related activities in connection with the acquisition of Royalties

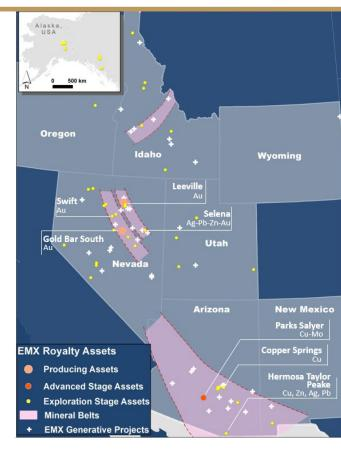
Value Drivers in the Western US



Summary: Substantial land positions in key mineral belts & world-class district

Opportunities and Achievements:

- 87 total properties including 41 royalties, 4 RSA properties, & 42 available for partnership totaling more than 150,000 hectares
- 21 agreements with 8 different major mining companies, as well as 2 RSA's over the last decade
- 7 EMX projects drilled by partner companies in 2023
- Arizona Sonoran announced their PFS for their Cactus Mine project which includes Parks Salyer
- South32 announced their construction decision to invest \$2.16B in developing Hermosa Taylor
- Growing precious metal footprint with multiple property positions in key mineral districts being advanced by major mining companies



Overview

Financials

Producing Assets

Corporate Info

Advanced Projects

Rovalty Investme

Wrap Up

Appendix

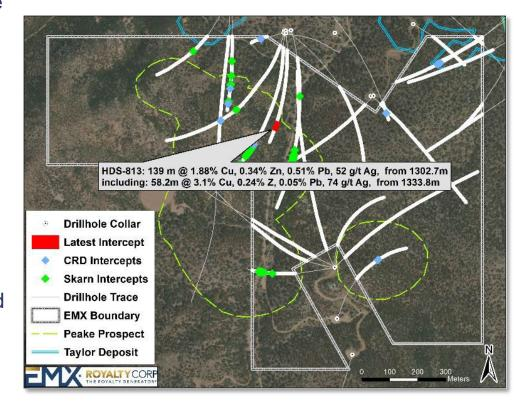
Peake Discovery – Hermosa-Taylor Deposit



Summary: In 2022, South32 announced the discovery of the Peake deposit on EMX Royalty footprint

Opportunities:

- South32 also announced a PFS for the Taylor deposit and Scoping Study for the Clark deposit^{N1}
- Investment decision at Taylor in 2023 and development by 2024^{A1, N1}
- The South32 Hermosa project has been confirmed as the first mining project added to the FAST-41 process



Overview

Financials

Producing Assets

Corporate Info

Advanced Projects

alty Investment

Wrap Up

Appendix

Latin & South American Early-Stage Royalty Portfolio



Summary: 15 royalties (including Mexico)

Recent Activity:

- Diablillos PFS announced in Q1 2024
- Berenguela metallurgical studies due Q1 2024
- Earlier stage assets advancing through exploration work programs funded by Austral Gold, and GR Silver. Multiple drill ongoing programs
 - Updated resource at San Marcial
 - Updated and significantly increased resource at Diablillos

Opportunities:

- Assets provide EMX with significant cash flow from royalties and option payments
- Additional exploration targets at Caserones



Overview

Financials

Producing Assets

Corporate Info

Advanced Projects

Rovalty Investmer

Wrap Up

Value Drivers in Scandinavia



Summary: Partners advancing battery and precious metals portfolio

Opportunities and Achievements:

- Copperstone Resources is advancing the Viscaria project to production
 - Environmental court decision expected in April 2024
- Kendrick Resources drilled 11.6m @ 2.85%Ni, 1.04%Cu, 0.08%Co at Espedalen^{No1}
- In 2022 District Metals intersected VMS-style mineralization at their Tomtebo project and entered into a JV with Boliden in 2023
- Bayrock Resources intercepts 6.2m @ 1.2% Ni, 2.2% Cu, 0.04% Co from 11m at their Vuostok project^{No2}
- Goldline Resources continued with follow-up base-of-till drilling at their successful Paubäcken gold project
- Mahive Minerals drilled their Michell (Mofjell) project and intercepted 16.85m @ 5.0% Zn, 0.35% Cu, 1.17% Pb from 76m^{No3}

Why invest in EMX Royalty?



- Diversified metals royalty company with sizable copper franchise and large development pipeline
- Unique ability to both acquire royalties or create organically though early-stage exploration
- Unusually strong technical geologic expertise with twenty-year public track record
- Portfolio inflection from developing royalties to consistent royalty cash flow production
- Sophisticated holders & partners including investments by Franco Nevada, and Newmont
- Trading at large discount vs peers at premiums, catalysts to unlock value

For more information:

Website: EMXRoyalty.com

Denver Office

10001 West Titan Road Littleton, CO USA 80125 +1 (303) 973-8585

Email: info@EMXRoyalty.com

Vancouver Office

Suite 501-543 Granville St. Vancouver, British Columbia Canada V6C 1X8



Producing and Advanced Royalties



Producing Royalties

LOCATION	PROPERTY	ROYALTY/PAYMENTS	COMMODITY GROUP	COMMODITY	OPERATOR
Chile	Caserones*	0.8306% NSR – effective royalty	Base Metals	Copper-Molybdenum	Lumina Copper/ Lundin Mining
Serbia	Timok – Cukaru Peki*	0.3625% NSR	Base Metals	Copper-Gold	Zijin Mining
Türkiye	Gediktepe Oxide / Sulfide	10.0% NSR Oxide / 2.0% NSR Sulfide	Precious Metals	Gold-Silver / Copper- Zinc-Gold-Silver	Lidya Madencilik
· ·	Balya	4% NSR & other payments	Base Metals	Zinc-Lead-Silver	Esan
USA, Nevada	Leeville*	1% GSR	Precious Metals	Gold	Nevada Gold Mines
USA, Nevaua	Gold Bar South - Afgan	1% NSR	Precious Metals	Gold	McEwen Mining Inc

Advanced Royalties

LOCATION	PROPERTY	ROYALTY/PAYMENTS	COMMODITY GROUP	сомморіту	OPERATOR
Argentina	Diablillos	1.0% NSR	Precious Metals	Silver-Gold	AbraSilver Resources
Canada, Manitoba	Tartan Lake	2.0% NSR	Precious Metals	Gold	Canadian Gold Corp
Chile	Challacollo	2.0% NSR	Precious Metals	Silver-Gold	Aftermath Silver
Finland	Kaukua	2% NSR	Base Metals	PGE-Nickel-Copper-Gold	GT Resources
Mexico, Sinaloa	San Marcial	0.75% NSR	Base Metals	Silver-Zinc-Lead	GR Silver
Peru	Berenguela	1.0% - 1.25% NSR	Base Metals	Copper-Silver- Manganese-Zinc	Aftermath Silver
Sweden	Viscaria	1.0% NSR	Precious Metals	Copper (Iron)	Copperstone Resources
	Yenipazar	6.0% - 10.0% NPI	Base Metals	Gold-Silver-Zinc-Copper- Lead	Virtus Mining/Trafigura
Türkiye	Akarca	1-3% NSR & other payments	Precious Metals	Gold-Silver	Çiftay
	Sisorta	3.5-5% NSR & other payments	Precious Metals	Gold (Copper)	Bahar Madencilik
USA, Arizona	Parks Salyer - Sacaton	1.5% NSR & other payments	Base Metals	Copper	Arizona Sonoran Copper

*Material principal property

Exploration Royalties



LOCATION	PROPERTY	ROYALTY/PAYMENTS	COMMODITY GROUP	COMMODITY	OPERATOR
	Brooks	4% NSR	Precious Metals	Gold	I-80 Gold Corp
	Big E	2% NSR and other payments	Base Metals	Copper	South32
	Cathedral Well	2.5% NSR	Precious Metals	Gold	Orla Mining Ltd
	Maggie Creek	2% NSR on precious metals; 1% NSR on other metals	Precious Metals	Gold	Nevada Gold Mines
	Maggie Creek South	3% NSR	Precious Metals	Gold	Nevada Gold Mines
USA, Nevada	NP Placers	> Of 50 cents/yd3 or 4% NSR & AAR Payments	Precious Metals	Gold	New Gold Recovery
OSA, Nevaua	Richmond Mountain	4% NSR & other payments	Precious Metals	Gold	Stallion Discoveries Corp
	Royston	2% NSR and other payments	Base Metals	Copper	South32
	Selena	3.25% production, AMR & Milestone Payments	Precious Metals	Gold	Ridgeline Minerals
	Silver Peak	1.5% NSR	Precious Metals	Silver-Gold	Millennium Silver Corp
	Swift	3.25% production, AMR & Milestone Payments	Precious Metals	Gold	Ridgeline Minerals
	Yerington West-Roulette	20% carried to feasibility or 2.5% NSR	Base Metals	Copper	Hudbay Minerals
	Copper King	2.0% NSR, AMR & Milestone Payments	Base Metals	Copper	Rio Tinto
	Copper Springs	2% production and other payments	Base Metals	Copper	South32
USA, Arizona	Hardshell Skarn	2.0% NSR & AMR Payments		Copper-Lead-Zinc-Silver	South32
	Mesa Well	2.0% NSR & AMR Payments	Base Metals	Copper	Intrepid Metals
	Superior West	2% NSR, AMR & Milestone Payments	Base Metals	Copper	Rio Tinto
	Cuddy Mountain	3.25% NSR & other payments	Precious Metals	Gold-Silver	Scout Discoveries Corp
	Erickson Ridge	3.25% NSR & other payments	Precious Metals	Gold-Silver	Scout Discoveries Corp
USA, Idaho	Jacknife	3.25% NSR & other payments	Base Metals	Silver-Lead-Zinc	Scout Discoveries Corp
	Lehman Butte	3.25% NSR & other payments	Precious Metals	Gold-Silver	Scout Discoveries Corp
	Robber Gulch	3.25% NSR & other payments	Precious Metals	Gold	Scout Discoveries Corp
	South Orogrande	3.25% NSR & other payments	Precious Metals	Gold	Scout Discoveries Corp
USA, Oregon	Golden Ibex	1% NSR	Precious Metals	Gold	Golden Ibex
USA, Utah	Copper Warrior	2.0% NSR	Base Metals	Copper	American West Metals
USA, Utali	Ophir	2.0% NSR	Base Metals	Copper	Rio Tinto
USA, Alaska	64 North - Goodpaster	0.5 - 1.5% NSR	Precious Metals	Gold	Alaska Energy Metals Co
	Juncal	1% NSR	Precious Metals	Gold	Austral Gold Ltd
	Kolla Kananchiari - Bronce Weste	1% NSR precious metals, 0.5% NSR base metals	Precious Metals	Gold-Copper-Silver	Masglas America Corp
	Las Animas	1.5% NSR	Base Metals	Copper-Gold	Atacama Copper Exploration L
Chile	Magallanes	1.0% NSR	Precious Metals	Gold-Silver	Austral Gold Ltd
Chile	San Guillermo	0.5% NSR	Precious Metals	Gold-Silver	Austral Gold Ltd
	San Valentino	1.0% NSR	Base Metals	Copper-Gold- Molybdenum	Atacama Copper Exploration Lt
	T4	1.5% NSR	Base Metals	Copper-Gold	Atacama Copper Exploration Lt
Marilan Barrana	El Mogote	2.0% NSR	Precious Metals	Gold-Silver	Industrias Peñoles
Mexico, Durango	San Agustin Sulfides	2.0% NSR	Precious Metals	Gold	Argonaut Gold
	Grand Bois	0.5% NSR	Precious Metals	Gold-Copper	Sono Global Holdings
11-111	Grand Bois & Surrounding Properties	0.5% NSR	Base Metals	Copper-Gold	Newmont Ventures Ltd
Haiti	La Miel, La Mine, Northwest, Northeast, North	0.5% NSR	Precious Metals	Gold-Copper	Newmont Ventures Ltd

Exploration Royalties (cont.)



LOCATION	PROPERTY	ROYALTY/PAYMENTS	COMMODITY GROUP	COMMODITY	OPERATOR
	Birch/Uchi multiple groups	1.5% NSR	Precious Metals	Gold	Angel Wing Metals
	Bruce Lake - Pakwash North	1.5% NSR & other payments	Precious Metals	Gold	Goldon
	Cameron Lake East	Other payments	Precious Metals	Gold	Gold Hunter Resource
	Confederation Lake Dixie Lake 17,18,19	1.5% NSR & other payments	Precious Metals	Gold	Renegade Gold
	Confederation South - Dixie Lake 2	1.5% NSR & other payments	Precious Metals	Gold	Renegade Gold
	Confederation South - Dixie Lake 3	1.5% NSR & other payments	Precious Metals	Gold	Renegade Gold
	Dash Lake	1.5% NSR & other payments	Precious Metals	Gold	Kubera Gold
	Dixie Halo	0.75% NSR & other payments	Precious Metals	Gold	BTU Metals
	Ears Falls	3% NSR & other payments	Battery metals	Lithium	Beyond Lithium
	Fairchild Lake	1.5% NSR & other payments	Precious Metals	Gold	Fairchild Gold
	Gerry Lake - Eastern Vision	0.5% NSR & other payments	Precious Metals	Gold	Renegade Gold
	Jackson Manion	1.5% NSR	Precious Metals	Gold	Angel Wing Metals
	Jean Lake	2% NSR & other payments	Precious Metals	Gold	Canada Nickel Compa
	Kwai	1.5% NSR & other payments	Precious Metals	Gold	Golden Goliath
	Lang Lake	1.5% NSR & other payments	Precious Metals	Gold	Cross River Venture
	Longlegged Lake	1.5% NSR & other payments	Precious Metals	Gold	Silver Dollar Resource
Canada, Ontario	Lucky 7	1.5% NSR & other payments	Precious Metals	Gold	Renegade Gold
	Manitou Project	1.5% NSR & other payments	Precious Metals	Gold	Dryden Gold
	Maskootch	1.5% NSR & other payments	Precious Metals	Gold	Cross River Venture
	McDonough	1.5% NSR & other payments	Precious Metals	Gold	Goldon
	McVicar Lake	1.5% NSR & other payments	Precious Metals	Gold	Cross River Venture
	Nabish Lake	3.0% NSR & other payments	Precious Metals	Gold	Heritage Mining
	North Pakwash	1.5% NSR & other payments	Precious Metals	Gold	Renegade Gold
	Pakwash Lake	1.5% NSR & other payments	Precious Metals	Gold	Silver Dollar Resource
	Pipestone	1.5% NSR & other payments	Precious Metals	Gold	Goldon
	Red Lake Gold	2.5% NSR	Precious Metals	Gold	Renegade Gold
	Red Lake Gold - Duchess, Gullrock Lake, Red Lake, Tilly	0.25% to 2.25% & other payments	Precious Metals	Gold	Renegade Gold
	Sandy Pines/Fly Lake/Joy	1.5% NSR & other payments	Precious Metals	Gold	Renegade Gold
	Shabu - Cross River	1.5% NSR & other payments	Precious Metals	Gold	Cross River Venture
	Shabu - Taura Gold	1.5% NSR	Precious Metals	Gold	Taura Gold
	South of Otter	1.5% NSR & other payments	Precious Metals	Gold	Portofino
	Swain Lake	1.5% NSR	Precious Metals	Gold	Renegade Gold
	E&L Nickel Mountain	1.0% NSR	Base Metals	Nickel-Copper	Garibaldi Resource
Canada, British Columbia	Hunter 1-12	2.5% NSR	Precious Metals	Gold	Cassiar Gold
	Pyramid	1.0% NSR	Precious Metals	Gold	Norra Metals Corp
Canada Oushas	Fernet	1.0% NSR & other payments	Precious Metals	Gold	QCX Gold Corp
Canada, Quebec	Portage River	1.5% NSR & other payments	Precious Metals	Gold	Frontline Gold

Exploration Royalties (cont.)

LOCATION	PROPERTY	ROYALTY/PAYMENTS	COMMODITY GROUP	COMMODITY	OPERATOR
Serbia	Jasikovo East - Durlan Potok	0.3625% NSR	Base Metals	Copper-Gold	Zijin Mining
	Timok – Corridor Zone (Brestovac West license)	2.0% NSR on Au and Ag, 1% NSR other metals	Precious Metals	Gold	Zijin Mining
Sweden	Adak, Akerberg, Rismyrliden	2.5% NSR & other payments	Precious Metals	Gold	Copperhead Mineral AB
	Blabarliden	3% NSR & other payments	Precious Metals	Gold	Gold Line Resources
	Fiskeltrask, Kukasjarvi, Nottrask, Skogstrask, Vuostok	3% NSR & other payments	Base Metals	Ni-Cu-Co	Bayrock Resources Ltd
	Gumsberg	3% NSR & other payments	Base Metals	Zinc-Lead-Silver	Norden Crown Metals Corp
	Kankberg Norra	3% NSR & other payments	Precious Metals	Gold	Gold Line Resources
	Kattisavan	3% NSR & other payments	Precious Metals	Gold	Gold Line Resources
	Klippen	1% NSR & other payments	Base Metals	Gold	Gold Line Resources
	Mjövattnet	3% NSR & other payments	Base Metals	Nickel-Copper-Cobalt	Kendrick Resources
	Njuggträskliden	3% NSR & other payments	Base Metals	Nickel-Copper-Cobalt	Kendrick Resources
	Paubacken	3% NSR & other payments	Precious Metals	Gold	Gold Line Resources
	Solvik	2.5% NSR & other payments	Base Metals	Gold	Gold Line Resources
	Storjuktan	3% NSR & other payments	Precious Metals	Gold	Gold Line Resources
	Svardsjo	2.5% NSR & other payments	Base Metals	Copper-Zinc-Lead-Silver-Gold	District Metals
	Tomtebo	2.5% NSR & other payments	Base Metals	Copper-Zinc-Lead-Silver-Gold	District Metals
Norway	Bamble	2.5% NSR & other payments	Base Metals	Nickel-Copper-Cobalt	Londo Nickel Ltd
	Espedalen	3% NSR & other payments	Base Metals	Nickel-Copper-Cobalt	Kendrick Resources
	Flåt	2.5% NSR & other payments	Base Metals	Nickel-Copper-Cobalt	Londo Nickel Ltd
	Kjoli, Lokken	2.5% NSR & other payments	Base Metals	Copper-Zinc-Lead	Capella Minerals
	Meråker	2.5% NSR & other payments	Base Metals	Copper-Zinc	Lumira Energy Ltd
	Mofjell - Mo-i-Rana	2.5% NSR, AAR's & equity interest	Base Metals	Copper-Lead-Zinc-Gold	Mahive Minerals AB
	Råna	2.5% NSR & other payments	Base Metals	Nickel-Copper-Cobalt	Kingrose Mining
	Sagvoll	2.5% NSR & other payments	Base Metals	Nickel-Copper	Lumira Energy Ltd
Finland	Mustajärvi	1% NSR	Precious Metals	Gold-Silver	Firefox Gold Corporation
	Oijarvi	1%/3% NSR	Precious Metals	Gold-Silver	Gold Line Resources
Australia	Koonenberry	3% NSR & AAR payments (NQM)	Precious Metals	Gold	KNB & Rockwell
	Copperhole Creek	2.5% NSR & other payments	Base Metals	Copper-Zinc-Tin	Lumira Energy Ltd
	Mt Steadman	2.5% NSR & other payments	Precious Metals	Gold	Many Peaks Gold Pty. Ltd
	Queensland Gold	2.5% NSR & other payments	Precious Metals	Gold-Copper	Many Peaks Gold Pty. Ltd
	Yarrol	2.5% NSR & other payments	Precious Metals	Gold	Many Peaks Gold Pty. Ltd

Endnotes



NEARBY MINES AND DEPOSITS

N1 The nearby mines and deposits provide geologic context for EMX's Properties, but this is not necessarily indicative that the Properties host similar mineralization.

Norway

- Not True widths estimated at 90% of reported intercept. Samples were sent to ALS Loughrea, Ireland, an ISO accredited laboratory for assaying, for final chemical analysis using the ALS methods ME-MS61, ME-OG62, and PGM-ICP23. Standards, blanks and duplicates were inserted regularly in the sample stream and checks were done for Nickel and Copper. EMX has not done sufficient work to classify the drill results as compliant with NI 43-101 regulation. However, EMX believes these results to be reliable and relevant.
- No2 From Bayrock Resources news release dated September 20, 2023. True widths unknown. EMX has not done sufficient work to classify the drill results as compliant with NI 43-101 regulation. However, EMX believes these results to be reliable and relevant.
- No3 From Mahvie Minerals AB News release dated Nov 21, 2023. True widths unknown. EMX has not done sufficient work to classify the drill results as compliant with NI 43-101 regulation. However, EMX believes these results to be reliable and relevant.

Serbia

S1 The 2006 NSR royalty (2% Au-Aq, 1% on other metals) covers the Brestovac West property. The 2013 0.3625% NSR royalty purchase covers the Brestovac and Durlan Potok properties.

Chile

CL1The Caserones Mineral Resources and Reserves given above are presented on a 100% basis, and were prepared under the supervision of, and verified by, Cole Mooney, P.Geo., Director, Resource Geology, and Arkadius Tarigan, P.Eng., former Director, Reserves and Mine Planning. Both Mooney and Tarigan are Qualified Persons as defined under NI 43-101.

Resource notes

- · Totals may not sum correctly due to rounding.
- Resource metal price assumption of \$4.20/lb copper.
- · Open pit mineral resources are reported within a conceptual pit shell.
- Open pit cut-off grade of 0.13% CuT (i.e., total copper).
- Mineral resources are inclusive of mineral reserves.

Reserve Notes

- Totals may not sum correctly due to rounding.
- Metal price assumption of \$3.65/lb copper.
- Mineral Reserves are estimated using open pit discard NSR cut-off values of:
- \$11.70/t for ore processed at concentrating and
- \$3.65/t for ore delivered to the heap leach and SX/EW processing.
- CL2 LOM from Annual Information Form February 21, 2024